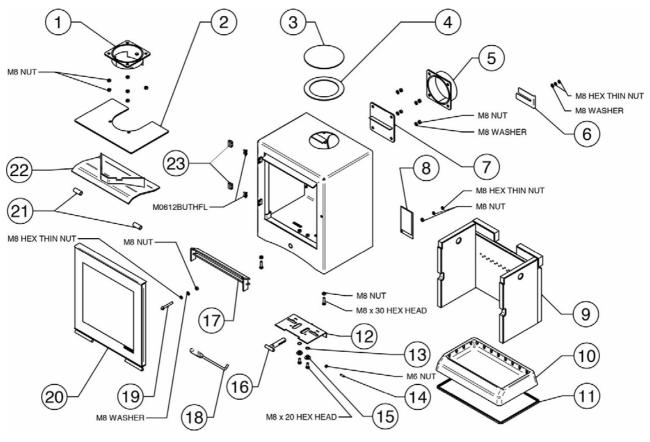


# Vision Medium Slimline – Wood (RVN-MEDSLW)

**xtovaxspares.com**/appliance/stoves/vision-eco-design-stoves/vision-medium-slimline/vision-medium-





Read More

Ref.	Product Code		Description	
3	RVN- MEC8292	0	Vision 5" Blanking Plate	
4	RVN- ME600060	0	Vision Flue Ring Cover	
5	MEC10825	0	Vision/Vogue Small/Sheraton 5 Eco/Chesterfield 5 5" Rear Flue Adapter	
6	RA504109	0	Vision/Vogue Medium/Sheraton 5 Wide Eco Secondary Air Control Slider	
7	RVN- ME600061	0	Vision/Vogue/Sheraton 5 Wide Eco Rear Blanking Plate	
8	ME500717	0	Data Plate Mount	
9	N/A	0	See Brick Assembly Tab	This part is not currently available.
10	CA7833	0	Vision/Vogue Woodburning Cast Base Dimensions: 510x185x65mm	
11	4950	0	15mm x 2mm Self Adhesive Tape Seal - 2m Pack 1350mm length required	
13	RVN- ME600409	0	Vision/Vogue O Ring	
14	FA500035	0	M6 x 20mm Spring Plunger - Single Plunger	
15	ME601651	O	Vision/Vogue Air Control Top Hat	

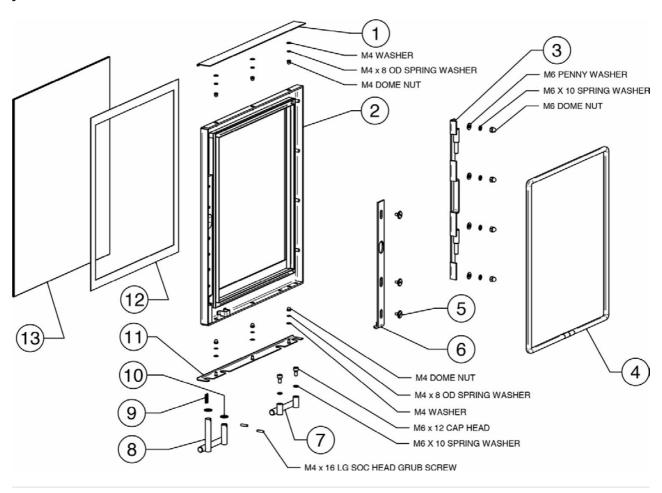
Ref.	Product Code		Description
16	MEC10584	O	Vision/Vogue Air Control Handle
17	MEC10927	O	Vision/Vogue Medium Mk2 Log Guard
18	MEC8788	_	Multifunction Tool
19	ME601681	O	Vision/Vogue Medium Eco Door Latch
20	MEC10747	0	Vision Medium Eco WB Complete Door Assembly
21	ME601731	0	Vision/Vogue/Sheraton 5 Eco/Chesterfield 5 Baffle Extension Tube
23	MEC10682	0	Vision/Vogue/Sheraton 5 Eco Adjustable Door Hinge
	M06NUTO	0	M6 Nut - Single Nut
	M0820HHS	O	M8 x 20mm Hex Head Screw - Single Screw
	M08NUTO	O	M8 Nut - Single Nut
	RVAC111	9	M8 Hex Thin Nut - Single Nut

Drawing: PR10850-4

## Do you have the correct appliance?

Before ordering your parts please ensure you have selected the correct appliance. To properly identify your appliance you will need to know your serial number and/or model

number. Please use the following guide to help locate your data badge which contains your serial and model number information.



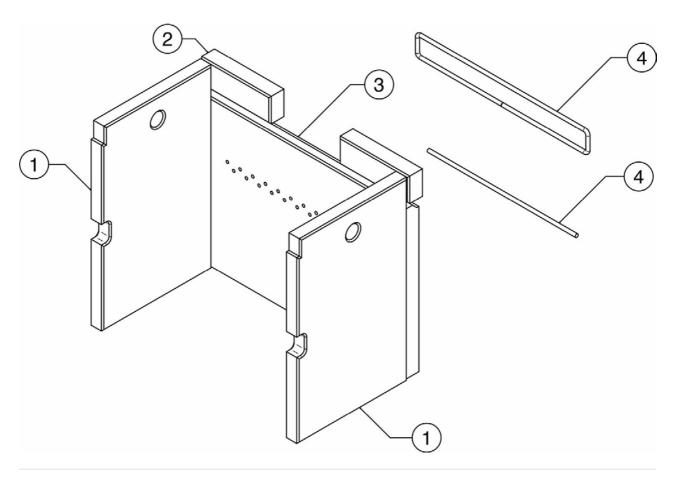
Ref.	Product Code		Description
1	RVN-MEC8371	0	Vision Medium Upper Glass Clamp
2	MEC10746	0	Vision Medium Mk2 Door Frame
3	MEC10736	0	Vision/Vogue/Sheraton 5 Hinge Plate Assembly
4	5700	0	13mm Black Door Rope Seal with Adhesive - 2m Pack 1780mm length required
5	FA9510		CL3/CL5/CL8/CL7 Inset Boiler Mk1 Shoulder Screw - Single Screw

Ref.	Product Code		Description
6	MEC10999	O	Vision Medium Eco WD Door Catch Slider
7	MEC10745	O	Vision Medium Eco Left Hand Door Handle
8	MEC10744	0	Vision Medium Eco Right Hand Door Handle
9	FA9508	0	6mm x 22mm Spring
10	RVN- ME600409	0	Vision/Vogue O Ring
11	RVN-MEC8369	0	Vision Medium Lower Glass Clamp
12	4998		20mm x 2mm Black Self Adhesive Insulation Tape - 2m Pack 1850mm length required
13	CE8222	0	Vision Medium Eco WB Door Glass Dimensions: 525x533x4mm
	M06WASHPEN	O	M6 Penny Washer - Single Washer

Drawing: PR10633-4

#### Do you have the correct appliance?

Before ordering your parts please ensure you have selected the correct appliance. To properly identify your appliance you will need to know your serial number and/or model number. Please use the following guide to help locate your data badge which contains your serial and model number information.



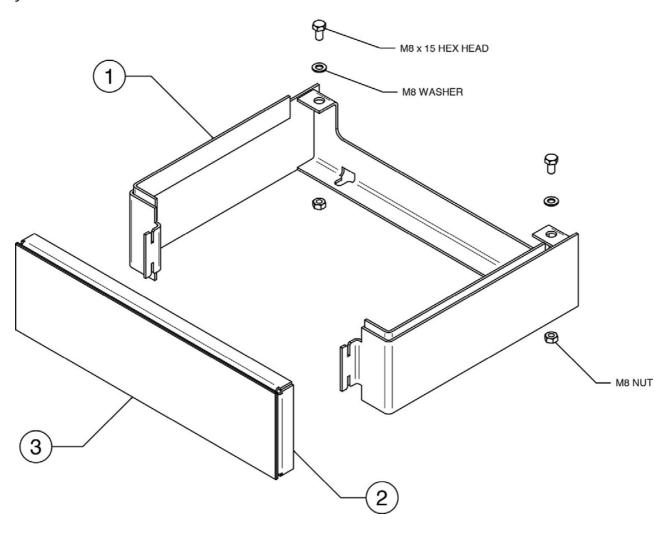
Ref.	Product Code		Description	
1	CE8313	0	Vision/Vogue Medium/Sheraton 5 Wide Eco WB Side Firebrick Dimensions: 158x439x25mm	
2	CE8245	0	Vision/Vogue Medium/Sheraton 5 Eco Upper Rear Firebrick Dimensions: 155x65x30mm	
3	CE8314	0	Vision/Vogue Medium/Sheraton 5 Wide Eco WB Lower Rear Firebrick Dimensions: 500x251x30mm	
4	4947	0	8mm White Rope Seal with Adhesive - 2m Pack 960mm length required	

Drawing: PR10853-3

### Do you have the correct appliance?

Before ordering your parts please ensure you have selected the correct appliance. To properly identify your appliance you will need to know your serial number and/or model number. Please use the following guide to help locate your data badge which contains

your serial and model number information.



Read More

Ref.	Product Code		Description	
1	RVN- MEDSLPG-E	0	Plinth Base Unit Assembly including parts 2 and 3	
2	MEC10798	0	GLASS PLINTH MOCK DOOR - Vision Eco Medium Assembly including part 3	
3	N/A	0	See parts 1 and 2	This part is not currently available.
	M08NUTO	O	M8 Nut - Single Nut	

Drawing: PR10852

#### Do you have the correct appliance?

Before ordering your parts please ensure you have selected the correct appliance. To properly identify your appliance you will need to know your serial number and/or model number. Please use the following guide to help locate your data badge which contains your serial and model number information.